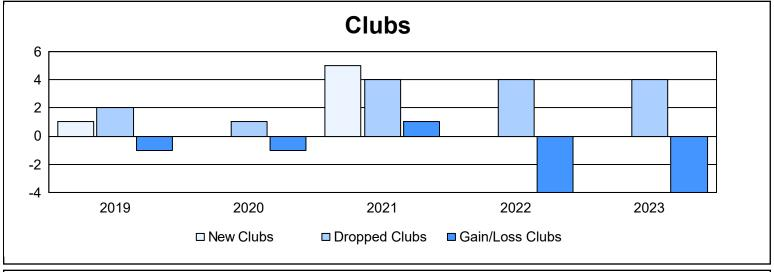
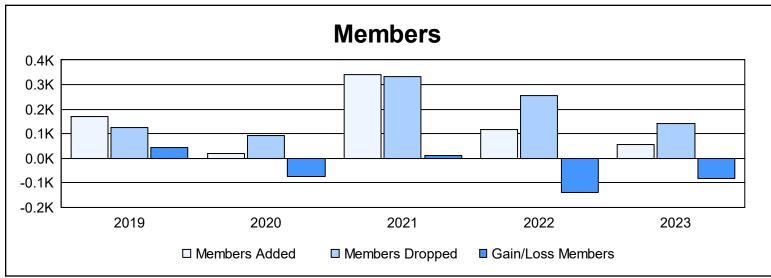
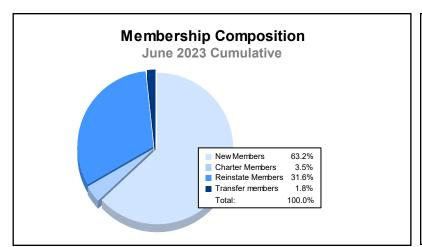
District S 1

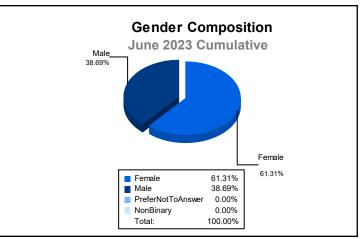
As of June 2023 Cumulative

Year	New Clubs	Dropped Clubs	Gain/ Loss Clubs	New Members	Charter Members	Reinstate Members	Transfer Members	Total Member Added	Total Members Dropped	Gain/ Loss Members
2018-2019	1	2	-1	67	98	2	4	171	126	45
2019-2020	0	1	-1	9	0	4	5	18	92	-74
2020-2021	5	4	1	134	167	31	10	342	333	9
2021-2022	0	4	-4	53	23	37	4	117	257	-140
2022-2023	0	4	-4	36	2	18	1	57	140	-83
Average	1	3	-2	60	58	18	5	141	190	-49









MBR0065 Page 2 of 2 9/8/2023 4:12:45PM